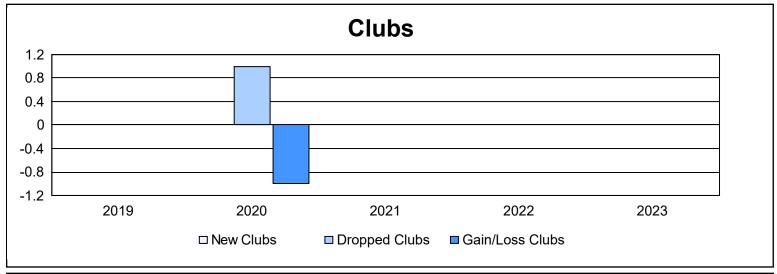
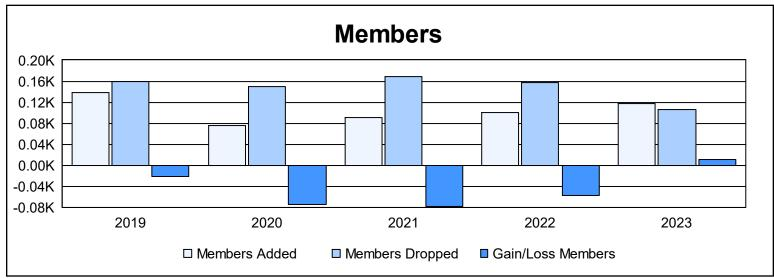
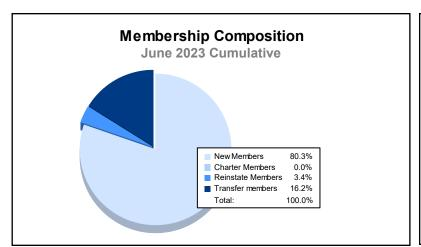
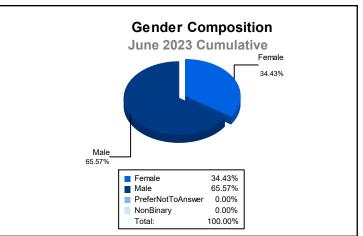
District 201T1 As of June 2023 Cumulative

Year	New Clubs	Dropped Clubs	Gain/ Loss Clubs	New Members	Charter Members	Reinstate Members	Transfer Members	Total Member Added	Total Members Dropped	Gain/ Loss Members
2018-2019	0	0	0	119	0	8	12	139	160	-21
2019-2020	0	1	-1	69	1	3	3	76	150	-74
2020-2021	0	0	0	74	0	6	10	90	168	-78
2021-2022	0	0	0	91	0	4	5	100	158	-58
2022-2023	0	0	0	94	0	4	19	117	106	11
Average	0	0	0	89	0	5	10	104	148	-44









MBR0065 Page 2 of 2 1/12/2024 9:42:56AM